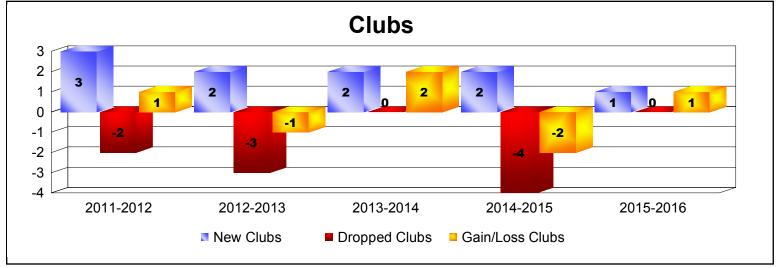
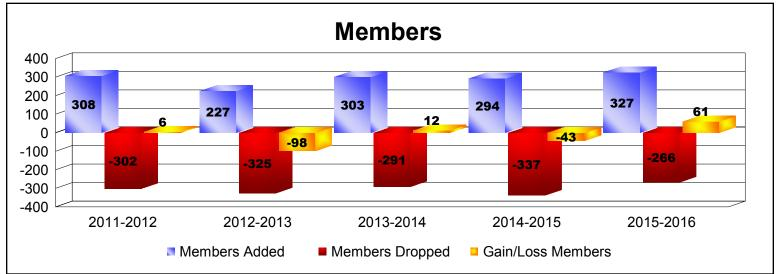
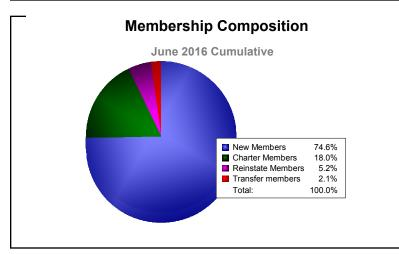
District 2 S1

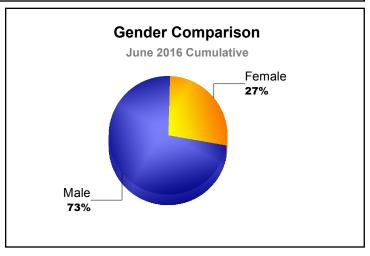
As of June 2016 Cumulative

Year	New Clubs	Dropped Clubs	Gain/ Loss Clubs	New Members	Charter Members	Reinstate Members	Transfer Members	Total Member Added	Total Members Dropped	Gain/ Loss Members
2011-2012	3	-2	1	197	74	28	9	308	-302	6
2012-2013	2	-3	-1	150	51	12	14	227	-325	-98
2013-2014	2	0	2	196	78	21	8	303	-291	12
2014-2015	2	-4	-2	201	63	23	7	294	-337	-43
2015-2016	1	0	1	244	59	17	7	327	-266	61
Average	2	-2	0	198	65	20	9	292	-304	-12









MBR0065 Page 1 of 1 9/15/2016 10:40:57AM